

#### AMSTED RAIL'S HOLLUBE WEAR PREVENTION PRODUCTS

# WE-4110 Weld-on Coupler Carrier Wear Plate



### **Product Benefits**

- Prevents wear on coupler shank.
- Long life Hollube® bonded to a steel backing provides excellent wear resistance and easy weld-on installation.
- New flow-through physical bond provides 38% stronger bond than old chemical bond.
- No need to remove the coupler for installation.
- Comes in a variety of thicknesses.
- Unconditionally AAR approved.





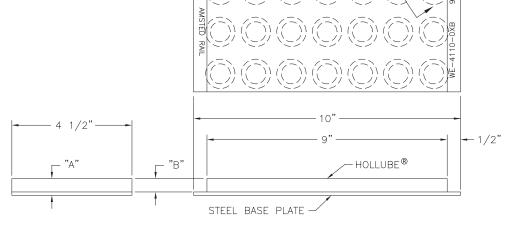
#### AMSTED RAIL'S HOLLUBE WEAR PREVENTION PRODUCTS

## **WE-4110**

## Weld-on Coupler Carrier Wear Plate

## **Physical Properties**

- Climate limitations:
   -70°F to +180°F
- Surface load capabilities: 1000 psi
- Coefficient of friction: .15
- Deflection:@ 1000 psi = .007"
- Color: orange



# **Application Notes**

- Coupler carrier and coupler shank must be smooth; free of foreign material, weld splatter, and/or sharp edges.
- Lubrication is not required.
- Available in lengths from 5" to 33"

Part Number	DIM A	DIM B
WE-4110-03B	3/8"	1/4"
WE-4110-04B	1/2"	3/8"
WE-4110-05B	5/8"	1/2"
WE-4110-06B	3/4"	5/8"

